Bulletin of Environment, Pharmacology and Life Sciences Bull. Env. Pharmacol. Life Sci., Vol 13 [2] January 2024 : 69-84 ©2024 Academy for Environment and Life Sciences, India Online ISSN 2277-1808 Journal's URL:http://www.bepls.com CODEN: BEPLAD **REVIEW ARTICLE** 



# **Environmentally Benign Synthetic Approaches for the Synthesis** of Thiazole Derivatives: A Review

# Mir Mohammad Masood<sup>a\*</sup> and Arshid Iqbal<sup>b</sup>

<sup>a</sup>Department of Chemistry, Government Degree College for Women Baramulla, Jammu and Kashmir 193101, India;

<sup>b</sup>Department of Botany, Government Degree College for Women Baramulla, Jammu and Kashmir 193101, India.

\*Address for correspondence to this author at Medicinal Chemistry Lab., Department of Chemistry, Government Degree College for Women Baramulla, Jammu and Kashmir 193101, India. Mob. +919797392211; Fax: +91-1952234985; https://orcid.org/0000-0002-3788-7261, e-mail: i). mirmmasood@gmail.com; ii). mirmohammmas.771227@jk.gov.in

### ABSTRACT

Thiazole is a well-known five membered heterocycle containing sulfur and nitrogen atom in the ring and is one of the most important heterocyclic compounds possessing diverse biological activities. The motivating molecular architecture of 1,3thiazole makes them suitable moieties for drug discovery and development. In view of the biological significance, there has been extensive attention toward the development of synthetic routes for the synthesis of compounds containing thiazole ring. However, most of the synthetic routes suffer from drawbacks such as availability of starting materials, harsh reaction conditions, use of transition-metal catalysts, environmentally hazardous chemicals, long reaction times and difficult postprocessing. Significant progress has been made in recent times in exploration of greener and environmentally benign synthetic approaches of thiazole synthesis. Several green chemistry-based synthetic methods like multi-component single pot reaction, recyclable green-catalyst, green solvent, reusable solvent, the solvent-free, ultrasonic-mediated synthesis and microwave-assisted technique have been developed for the synthesis of thiazole derivatives. In this review, we have summarized the various environmentally benign and ecofriendly synthetic approaches for the synthesis of thiazole derivatives as reported in the time window 2013 to 2023. The compiled data in the article will surely update the scientific community with the recent developments in this area and will help researchers to efficiently synthesize the thiazole ring using greener approach.

Keywords: Thiazole, sulfur and nitrogen containing heterocycles, drug discovery, biological significance, green chemistry approach.

Received 24.09.2023

# Revised 19.10.2023

Accepted 28.12.2023

# **INTRODUCTION**

Thiazole a five-membered heterocyclic ring with nitrogen and sulfur atoms, can adopt two isomeric forms (Fig. 1), i.e., 1,3-thiazole (thiazole) or 1,2-thiazole (isothiazole) in which the hetero atoms are in adjacent positions.





#### 1.3-thiazole 1.2-thiazole

# Fig. 1. Isomeric forms of thiazole.

Thiazole (1,3-thiazole) and its derivatives have inspired researchers since long. As a privileged heterocyclic nucleus, the thiazole ring is a fundamental and important structural component for an extensive range of biologically active compounds, including anticonvulsants [1], anticancer [2], antibacterial [3,4], antiviral [5], antifungal [6], analgesic [7], anti-inflammatory [8] and antidiabetic agents [9].

The thiazole moiety is also a key constituent of some naturally occurring compounds and many commercial antibiotics. Vitamin B<sub>1</sub> (thiamine), penicillin (broad spectrum antibiotic), tiazofurin (antineoplastic),

ritonavir (antiretroviral), thiabendazole (antihelminthic and antifungal) and abafungin (antifungal) are some of the examples of thiazole bearing compounds (**Fig. 2**).

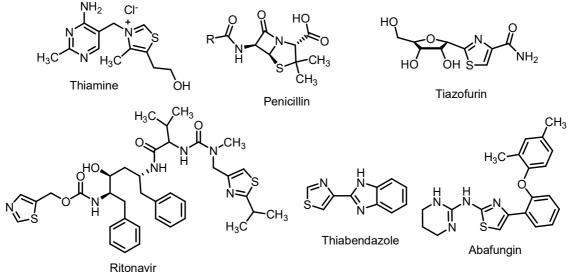
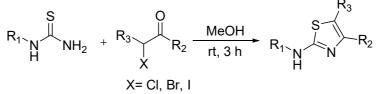


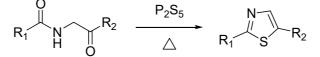
Fig. 2. Structure of vitamin B<sub>1</sub> (thiamine) and some 1,3-thiazole bearing drugs.

Synthetic methods toward thiazole derivatives have been summarized in many review articles documented recently [10–14]. Traditionally, the chosen method for the preparation of these compounds is via the Hantzsch thiazole synthesis, which involves the reaction of thioamides with  $\alpha$ -haloketones [15]. However, various other earlier synthetic protocols, such as the Robinson–Gabriel [16,17] and the Cook–Heilborn [18] thiazole synthesis, among others are also documented in the literature (Scheme 1).

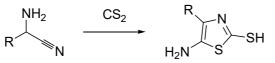
Hantzsch thiazole synthesis



Robinson-Gabriel thiazole synthesis



Cook-Heilbron thiazole synthesis



Scheme 1. Old methods of thiazole synthesis.

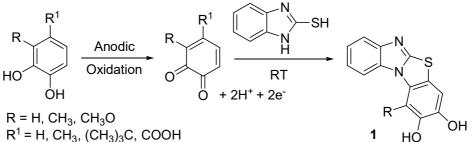
Many new methods of thiazole ring synthesis mostly involve the <sup>T</sup>Hantzsch synthesis' method due to its simplicity, which in turn can introduce many functional groups and is used widely at present [19,20]. An inconvenient step of Hantzsch methodology is the use of toxic haloketones. Therefore, an alternative protocols based on the reactions of thioamides/ thioureas with ketones [21],  $\alpha$ -diazoketones [22],  $\alpha$ , $\beta$ -unsaturated carbonyl compounds [23], alkynes [24], alkenes [25],  $\beta$ -keto esters [26,27], and nitroepoxides [28] or reactions of isothiocyanates with different substrates [29] have recently attracted attention as powerful strategies to prepare the thiazole nucleus. Although they are interesting approaches, most of them suffer from drawbacks, due to the availability of starting materials, harsh reaction conditions, use of environmentally hazardous chemicals, long reaction times and difficult post-processing or workup. Owing to shortcomings of these conventional methods, researchers have diverted their efforts towards the development of new environmentally benign synthetic routes for the synthesis of thiazole derivatives.

In the current review, focus is laid on the environmentally benign synthetic approaches adopted for the synthesis of thiazole derivatives, that have been published recently. A compiled data of all these recent articles will surely help researchers in providing a direction towards further research using greener approaches.

# **ENVIRONMENTALLY BENIGN SYNTHESIS OF 1,3-THIAZOLE DERIVATIVES**

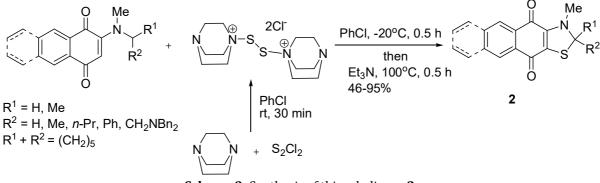
The article gives a brief review of the green and environmentally benign synthetic approaches of thiazole synthesis as reported from year 2013 to 2023.

Khodaei *et al.* successfully synthesized a novel series of catechol-fused tetracyclic compounds, with an imidazo[2,1-b]thiazole central core **1**, through the anodic oxidation of catechols in presence of 2-mercaptobenzimidazole in aqueous solution (Scheme 2) [30].



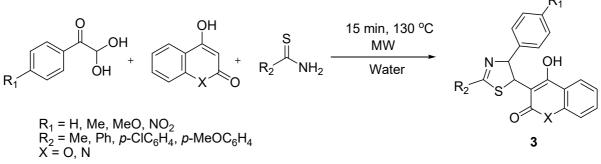
### Scheme 2: Synthesis of thiazole derivatives 1.

Konstantinova *et al.* reported reaction of N-substituted 2-(methylamino) nnaphthoquinones and 2-(methylamino)anthracene-1,4-diones with  $S_2Cl_2$  and 1,4-diazabicyclo[2.2.2]octane (DABCO) leading to 2,3-dihydronaphtho[2,3-d][1,3]thiazole-4,9-diones and 2,3-dihydroanthra[2,3-d][1,3]thiazole-4,11-diones **2** (Scheme 3). DABCO being a small diazabicyclic molecule has many advantages, including commercial availability, safety, non-toxicity, affordability, etc., making this synthetic route green [31].



# Scheme 3: Synthesis of thiazolediones 2.

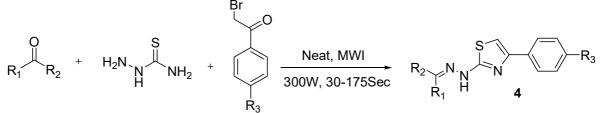
Karamthulla *et al.* reported a clean, efficient and catalyst-free multicomponent domino reaction of arylglyoxals, cyclic 1,3-dicarbonyls and thioamides in H<sub>2</sub>O under microwave conditions. A wide variety of trisubstituted thiazoles **3** can be synthesized in good to very good yields using this green protocol (Scheme 4). This method provides advantages like use of green solvent, less reaction time, high yield, and use of microwave irradiation, and no harmful by-products [32].



### **Scheme 4:** Synthesis of trisubstituted thiazole derivatives **3**.

Chinnaraja *et al.* reported an environmentally benign microwave assisted and efficient method for rapid synthesis of hydrazinyl thiazoles **4**. A rapid synthesis of hydrazinyl thiazoles under solvent and catalyst free

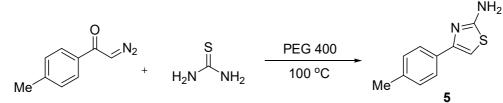
condition was carried by reacting a mixture of aryl ketones, thiosemicarbazide, and substituted phenacyl bromides in one pot under microwave irradiation at 300 W for 30–175 s (Scheme 5) [33].



 $R_1 = CH_3$ , 4-ClPh, 4-FPh, 4-NH<sub>2</sub>Ph, 4-NH<sub>2-5</sub>-NO<sub>2</sub>Ph, 4-NH<sub>2-5</sub>-NO<sub>2</sub>Ph, 4-NH<sub>2-5</sub>-NO<sub>2</sub>Ph, R<sub>2</sub> = Ph, 4-OCH<sub>3</sub>Ph, 4-NO<sub>2</sub>Ph, 4ClPh, 4-FPh, 4-OHPh, 3,4-(OCH<sub>3</sub>)<sub>2</sub>Ph, Thiophene, Furan  $R_3 = OCH_3$ , Cl, NO<sub>2</sub>

#### Scheme 5: Synthesis of thiazole derivatives 4.

Babu *et al.* developed a simple, catalyst-free and efficient method for the synthesis of 2-aminothiazoles **5** from  $\alpha$ -diazoketones and thiourea in the presence of PEG-400 for 2–3.5 h at 100 °C (Scheme 6). The desired products 25 were obtained in good yields (87–96%). The green protocol is simple, rapid and generates thiazole derivatives in excellent yields [34].



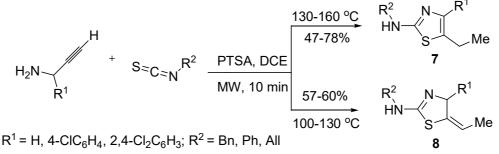
Scheme 6: Synthesis of thiazole derivative 5.

Halimehjani *et al.* reported a simple, green and high-yielding procedure for the synthesis of 4-substituted-2-(alkylsulfanyl)thiazoles **6** from the reaction of dithiocarbamates and  $\alpha$ -halocarbonyl containing compounds using water as solvent (Scheme 7). The reactants were refluxed in absence of a catalyst for 20 h, substituted thiazoles were obtained in 75–90% yields. However, if phenacyl bromide was replaced by phenacyl chloride, the reaction got completed within 2 days. [35].

$$\begin{array}{c} O \\ R_1 \end{array} X \\ R_1 = Ph; X = Br, Cl \\ R_2 = Ph, Alkyl \end{array} \xrightarrow{K_2} \begin{array}{c} H_2O \\ \hline reflux, 20 h \end{array} \xrightarrow{K_1} R_1 \\ \hline R_1 = Ph; X = Br, Cl \\ R_2 = Ph, Alkyl \end{array}$$

#### Scheme 7: Catalyst-free synthesis of thiazole derivatives 6.

Scalacci *et al.* synthesized 2-aminothiazoles **7** from propargylamines and substituted isothiocyanates under microwave conditions in the presence of catalytic amount of *p*-toluenesulfonic acid (PTSA) in 1,2-dichloroethane (DCE) at 130 °C for 10 min (Scheme 8). The desired 2-aminothiazoles **7** were obtained in 47–78% yields. However, when temperature was lowered to 100 °C, tautomeric 2-amino-4-methylenethiazolines **8** were obtained as major products [36].



Scheme 8: Synthesis of 2-aminothiazole derivatives 7 and 8.

Zali-Boeini and Mansouri developed a novel one-pot three-component reaction for construction of thiazole derivatives  $\mathbf{9}$  under solvent-free conditions. Tertiary thioamides,  $\alpha$ -haloketones, and NH<sub>4</sub>OAc were grinded

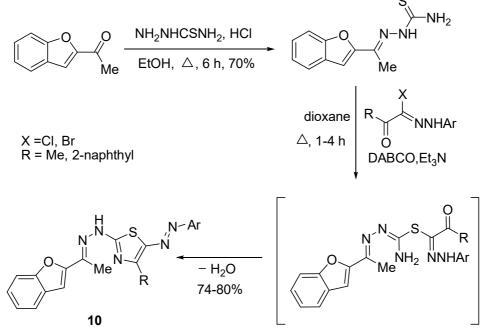
together and allowed to react thermally at 110 °C and/or under microwave irradiation to produce the corresponding thiazole derivatives in very good yields (Scheme 9) [37].

$$Ar^{1} \bigvee_{O}^{H} + Ar^{2} \xrightarrow{O}^{H} + NH_{4}OAc \xrightarrow{110^{\circ}C, 2h}_{or MW, 5 min} \xrightarrow{Ar^{1}}_{N} \xrightarrow{S}_{Ar^{2}}$$

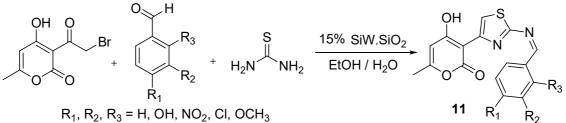
 $Ar^1 = Ph, 4$ -MeOPh, 4F-Ph  $Ar^2 = Ph, 4$ -MePh

#### Scheme 9: Synthesis of thiazole derivatives 9.

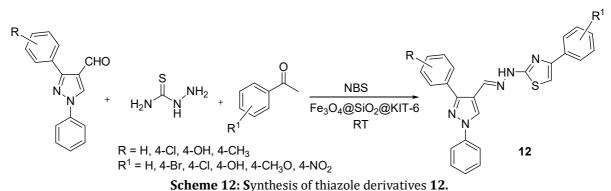
Gomha *et al.* reported a simple and convenient method for the synthesis of new thiazole derivatives containing benzofuran moiety **10** from 2-[1-(benzofuran-2-yl)ethylidene]-hydrazinecarbothioamide using 1,4-diazabicyclo[2.2.2]-octane (DABCO) as a catalyst. DABCO is a hindered base, and its advantage over other basic catalysts for that process is eco-friendliness, is safe to handle, recyclable, provides good to excellent yields, and reduces reaction time (Scheme 10) [38].



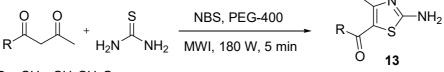
**Scheme 10:** Synthesis of new thiazole derivatives containing benzofuran moiety **10**. Bouherrou *et al.* developed an efficient and green method for the synthesis of new substituted Hantzsch thiazole derivatives **11** in 79%-90% yield, via the one-pot multi-component procedure, by the reaction of 3-(bromoacetyl)-4-hydroxy-6-methyl-2*H*-pyran-2-one, thiourea and substituted benzaldehydes in the presence of silica supported tungstosilisic acid, as a reusable catalyst, under conventional heating or under ultrasonic irradiation (Scheme 11) [39].



**Scheme 11:** SiW.SiO<sub>2</sub> catalysed <sub>S</sub>ynthesis of new Hantzsch thiazole derivatives **11.** Nikpassand *et al.* reported a clean and environmentally benign route to synthesize a series of benzothiazole derivatives **12** using the reaction between various synthesized aldehydes, thiosemicarbazide, and different acetophenones and *N*-bromosuccinimide as a substrate instead of haloacetophenones in presence of a catalytic amount of silica coated magnetite nanoparticles (Fe<sub>3</sub>O<sub>4</sub>@SiO<sub>2</sub>@KIT-6) (Scheme 12) [40].



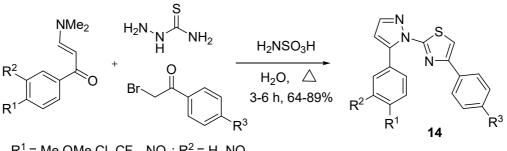
Vekariya *et al.* reported the green synthesis of 1-(2-amino-4-methylthiazol-5-yl)ethanone and ethyl 2amino-4-methylthiazole-5-carboxylate **13** by one pot reaction of acetyl acetone or ethyl acetoacetate with *N*-bromosuccinimide (NBS) and thiourea in the presence of PEG-400 under microwave irradiation at 180 W (Scheme 13) [41].



 $\mathsf{R} = \mathsf{CH}_3, \, \mathsf{CH}_3\mathsf{CH}_2\mathsf{O}$ 

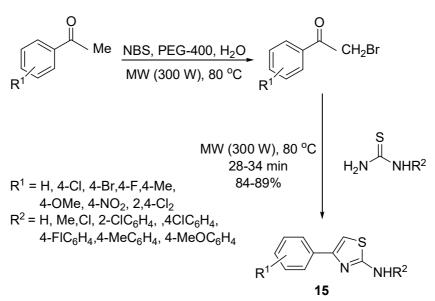
Scheme 13: Synthesis of thiazole derivatives 13.

Sridevi *et al.* synthesized a series of pyrazolylthiazoles **14** from (*E*)-1-aryl-3-(dimethylamino)-2-propen-1ones, hydrazinecarbothioamide and substituted 2-bromoacetophenones, catalysed by sulfamic acid using  $H_2O$  as green solvent (Scheme 14) [42].



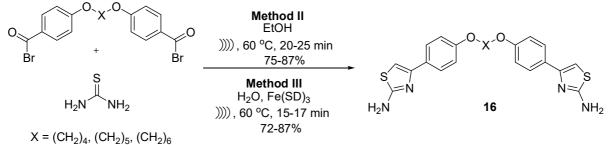
 $R^1$  = Me,OMe.Cl, CF<sub>3</sub>, NO<sub>2</sub>;  $R^2$  = H, NO<sub>2</sub>  $R^3$  = H, Me, OMe,Cl,NO<sub>2</sub>

**Scheme 14:** Sulfamic acid catalysed synthesis of pyrazole-thiazole conjugates **14.** Wagare *et al.* developed a one-pot protocol for the synthesis of 4-aryl-2-aminothiazoles **15** from the reaction of aromatic ketones, NBS (*N*-Bromosuccinimide) and thioureas under microwave irradiation (MWI) at 80–85 °C in PEG (polyethylene glycol)-400 with 84–89% yields in 28–32 min (Scheme 15). The method has several advantages such as use of water as green solvent, one-pot procedure, easy work-up, excellent yield and avoiding use of toxic  $\alpha$ -haloketones [43].



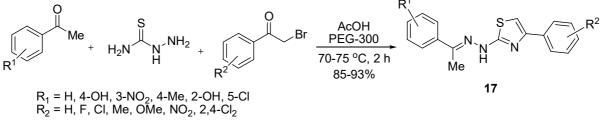
**Scheme 15:** Synthesis of 4-aryl-2-aminothiazoles **15**.

Parvizi *et al.* reported the ultrasound irradiated synthesis of bisthiazoles **16** using Fe(SD)<sub>3</sub> (iron(III) dodecyl sulfate) as a catalyst and H<sub>2</sub>O as a solvent.  $\alpha$ -Bromo derivatives of bisacetophenone were treated with thiourea under three different reaction conditions: method I – reflux, EtOH, 6 h; method II – ultrasound irradiation, EtOH; and method III – ultrasound irradiation, H<sub>2</sub>O, Fe(SD)<sub>3</sub>; at varied temperature (30–60°C) and time, to obtain bisthiazoles **16** (Scheme 16). The results showed that all three methods give product in significant yields 70–90%, 75–87%, and 72–87%, respectively, but ultrasound mediated methods II and III were considered to be best methods, taking less time for reaction completion, i.e., 20–25 min and 15–17 min at 60 °C, respectively, than method I which required 6 h reaction time. In addition, it is observed that Fe(SD)<sub>3</sub> helps in improvement of the yield and H<sub>2</sub>O increases the rate of the reaction [44].



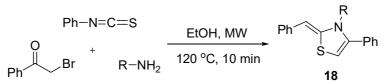
#### Scheme 16: Synthesis of bisthiazoles 16.

Raut *et al.* synthesized a series of 2-(2-hydrazinyl) thiazole derivatives **17** from substituted ketones, thiosemicarbazide &  $\alpha$ -halo ketones using PEG-300 as a reaction medium via one-pot approach. The reaction mixture of substituted ketones and thiosemicarbazide with catalytic amount of glacial acetic acid was first heated for 2 h at 70–75 °C, followed by gradual addition of  $\alpha$ -halo ketones and heating again for 15 min (Scheme 17). The desired products were obtained in good yield (85–93%) [45].



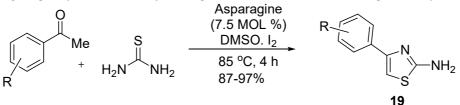
#### Scheme 17: Synthesis of a series of 2-(2-hydrazinyl) thiazole derivatives 17.

Shaikh *et al.* developed a microwave-assisted green approach for an efficient synthesis of thiazol-2-imines **18** under catalyst-free conditions – an improvised method for Hantzsch thiazole synthesis. The desired products were formed in excellent yields with high purity in 10–15 min by one-pot three-component reaction (Scheme 18) [46].



R = Ph, 2-ClPh, 3-ClPh, 4-ClPh, 4-BrPh, 4-FPh, 4-CH<sub>3</sub>OPh, 4-CH<sub>3</sub>Ph, 4-CF<sub>3</sub>Ph, 3-NO<sub>2</sub>Ph, -NHPh, -(CH<sub>2</sub>)<sub>2</sub> Scheme 18: One-pot three-component synthesis of thiazole-2-imines 18.

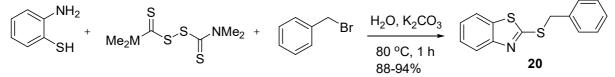
Safari *et al.* reported an efficient method for the one-pot synthesis of 2-aminothiazoles **19** via the reaction of thiourea with methylcarbonyls in the presence of  $I_2$  as an oxidant reagent and asparagine as a green organocatalyst at 80 °C in DMSO solvent. Here, asparagine acts as bifunctional catalyst containing two groups, i. e., NH<sub>2</sub> group (Lewis base) and COOH group (Brønsted acid), which are involved in the mechanism of the reaction. Advantages of this efficient method include greener and cleaner conditions, easy isolation of products, higher purity and excellent yield of products, and convenient manipulation (Scheme 19) [47].



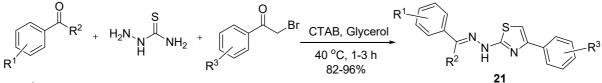
R = H, 2-OH, 4-OH, 4Cl, 4-Br, 4-NO<sub>2</sub>, 3-Me, 4-OMe

Scheme 19: One-pot synthesis of 2-aminothiazoles 19.

Zhang *et al.* developed an efficient transition-metal-free protocol for the one-pot synthesis of 2-benzyl/2allyl-substituted thiobenzothioazoles **20** in H<sub>2</sub>O. The one-pot reaction of 2-aminobenzenethiol, tetramethylthiuram disulfide, and benzyl bromide was optimized using variety of bases and solvents at different temperatures (Scheme 20). The desired product **20** was obtained in excellent yield (88–94%) in 1 h at 80°C temperature in presence of K<sub>2</sub>CO<sub>3</sub> as a base and H<sub>2</sub>O as a solvent [48].



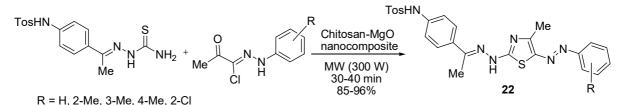
**Scheme 20:** One-pot three-component synthesis of substituted thiobenzothioazole 20. Tiwari *et al.* reported an efficient and green method for the synthesis of 2,4-disubstituted thiazole derivatives **21** through an efficient multicomponent reaction of substituted benzaldehydes, thiosemicarbazide, and phenacyl bromides. The reaction was first optimized using variety of solvents and catalysts. The products were obtained in short duration of time (1–3 h) with excellent yields (82–96%) in the presence of cetyl trimethyl ammonium bromide (CTAB) – a phase-transfer catalyst and glycerol as a solvent at 40°C (Scheme 21) [49].



R<sup>1</sup> = H, 4-Cl, 2-Cl, 4-NO<sub>2</sub>, 2-OH, 4-OH, 2-Me, 4-MeO, 3,4-MeO, 2-OH-4-MeO R<sup>2</sup> = H, Me; R<sup>3</sup> = H, 4-Cl,4-MeO

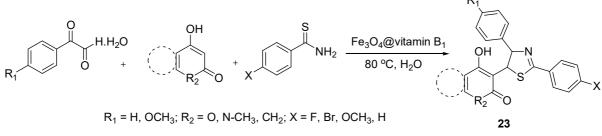
Scheme 21: Synthesis of 2,4-disubstituted thiazole derivatives 21.

Riyadh *et al.* prepared a chitosan-MgO hybrid nanocomposite which served as a powerful ecofriendly basic catalyst under microwave irradiation in the synthesis of novel series of 5-arylazo-2-hydrazonothiazoles **22**. A comparative study in terms of yield between traditional catalyst  $Et_3N$  and chitosan-MgO nanocomposite has been done. Thiosemicarbazone and *N*-aryl-2-oxopropanehydrazonoyl chlorides dissolved in dioxane were treated with both catalysts (separately) under microwave heating (Scheme 22). The method using chitosan-MgO nanocomposite produced desired product (R = 3-Me) in higher yield (96%) than  $Et_3N$  (82%). The chitosan-MgO nanocomposite possessed more catalytic efficiency due to nano-size of MgO and synergistic effect produced by both basic MgO and chitosan. The catalyst can be recovered and reused many times in other synthetic reactions with the same catalytic efficacy [50].





Shaterian *et al.* designed and prepared  $Fe_3O_4$ @vitamin  $B_1$  as an inexpensive and efficient heterogeneous nano-catalyst for the synthesis of a new 1,3-thiazole derivative **23**. The three component, one-pot condensation of arylglyoxal monohydrate, cyclic 1,3-dicarbonyls, and thioamides in water as a green solvent was applied for the preparation of 1,3-thiazole derivatives (Scheme 23) [51].

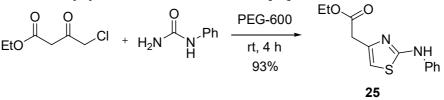


#### Scheme 23: Synthesis of trisubstituted thiazoles 23.

Zu *et al.* reported a green and regioselective synthesis for the construction of benzoimidazo[2,1-b]thiazole skeleton **24** from 2-Mercaptobenzimidazoles and Ketones using DMSO-H<sub>2</sub>O<sub>2</sub> as an oxidant and water as solvent. This operationally simple and metal-free procedure could facilitates a diverse collection of benzoimidazo[2,1-b]thiazole derivatives (Scheme 24) [52].

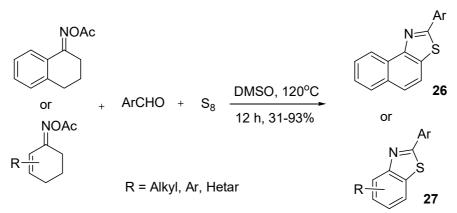


Kavitha *et al.* reported a facile pathway for the one-pot three-component synthesis of 3-(2-(phenylamino)thiazol-4-yl)-2*H*-chromen-2-ones **25** starting from ethyl-4-chloroacetoacetate and phenylthiourea in presence of PEG-600 (polyethylene glycol) at room temperature, in good yield (93%) and short period of time (Scheme 25). During optimization study, PEG-600 was found to be the best (green) reaction media in comparison to other solvents like EtOH, THF, glycerol, MeCN, etc. In addition, the reaction also completed at room temperature due to use of PEG-600. It also increases the rate of reaction by acting as phasetransfer catalyst, which initiates the nucleophilic substitution of ethyl 4-chloroacetoacetate with phenylthiourea, followed by cyclization to obtain thiazole **25** [53].



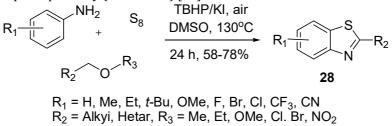
Scheme 25: Synthesis of thiazole derivative 25.

Xu *et al.* reported a catalyst-free and additive-free synthetic route to naphthothiazoles **26** and benzothiazoles **27** using DMSO as a green solvent from 1-tetralone oxime acetate or cyclohex-2-en-1-one oxime acetates, aromatic aldehydes, and elemental sulfur (Scheme 26). The proposed method was efficient even on gram scale and broad range of functionalities were also well tolerated [54].



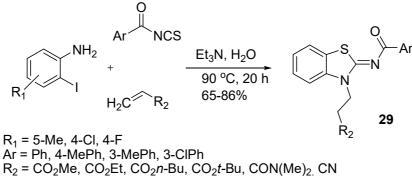
Scheme 26: Synthesis of naphthothiazoles 26 and benzothiazoles 27.

Zhang *et al.* reported a synthetic route for the synthesis of substituted benzothiazoles **28** via the annulation of substituted anilines with ethers and elemental sulfur using tert-Butyl hydroperoxide (TBHP)/KI as promoter through selective C–O bond cleavage of ethers under transition metal-free conditions. TBHP acts as a green oxidant, forming more stable radicals in comparison to other oxidants. A wide range of 2-aryl-, 2-heteroaryl-, and 2-alkyl-substituted benzothiazoles were easily synthesized with acceptable yields and good functional group compatibility (Scheme 27) [55].



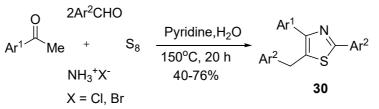
Scheme 27: Synthesis of substituted benzothiazoles 28.

Saini *et al.* accomplished an environmentally benign, transition-metal-free organic base promoted one-pot cascade synthesis of highly functionalized benzo[d]thiazol-2(3*H*)-ylidene benzamide **29** in the presence of water by three-component reaction of *o*-iodoanilines, acrylates, and aroyl isothiocyanates. The protocol starts with in-situ generation of thiourea intermediate followed by  $Et_3N$  induced intramolecular  $SN_{Ar}$  displacement reaction and subsequent Michael addition onto acrylate leading to the formation of benzo[d]thiazol-2(3*H*)-ylidene benzamide (Scheme 28) [56].

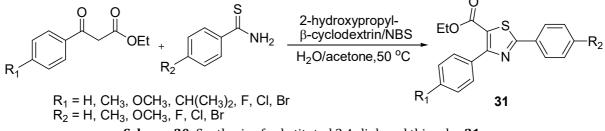


**Scheme 28:** One-pot cascade synthesis of highly functionalized benzo[d]thiazol-2(3*H*)-ylidene benzamide derivatives **29.** 

Jiang *et al.* reported an environmentally benign, multicomponent reaction under metal-free conditions to synthesize polysubstituted thiazoles **30** from readily available chemicals utilizing ketones, aldehydes, ammonium salts, and elemental sulfur as substrates in pyridine. Pyridine as the reaction medium enhanced the yield. Besides, the solubilities of inorganic ammonium halide and elemental sulfur were improved by the addition of  $H_2O$ , which led to a further enhancement in yield with a range of functionalities tolerated (Scheme 29) [57].

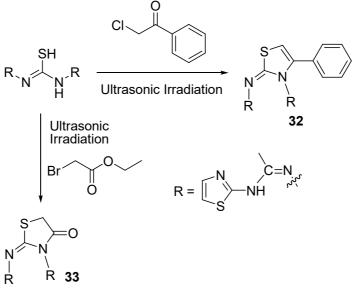


**Scheme 29:** Synthesis of polysubstituted thiazoles **30** by four-component reaction. Zhang *et al.* reported a new protocol to synthesize 2,4-diphenyl thiazole analogs **31**, which involved the bromination of ethyl benzoylacetates with NBS in the presence of 2-hydroxypropyl- $\beta$ -cyclodextrin, followed by a direct cyclization with thiobenzamides in water (Scheme 30) [58].



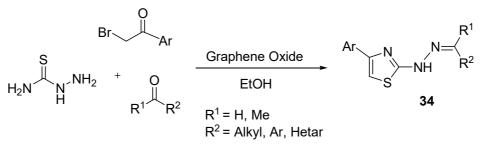
Scheme 30: Synthesis of substituted 2,4-diphenyl thiazoles 31.

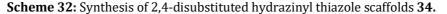
Shabaan *et al.* reported an eco-friendly, green, efficient approach for the synthesis of new 1,3-thiazoles using ultrasonic irradiation and solvent-free conditions. Thiocarbohydrazones were reacted with  $\alpha$ -chloroketone or  $\alpha$ -bromoester under ultrasonic conditions affording 1,3-thiazoles 32 and 33 (Scheme 31) [59].



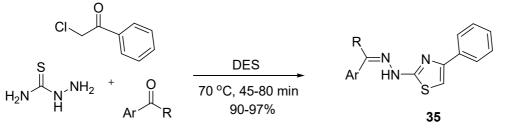
Scheme 31: Synthesis of thiazole derivatives 32 and 33.

Das *et al.* developed an efficient, one-pot three-component reaction in the synthesis of a wide range of 2,4disubstituted hydrazinyl thiazole scaffolds **34** in ethanol at room temperature by the reaction of carbonyl compounds, phenacyl bromides, and thiosemicarbazide, using graphene oxide (GO) as a catalyst. The GO catalyst has a high reusability rate and is simple to recover. This catalytic method provided a shorter reaction time, broad substrate scope, low catalyst loading, environmentally benign solvent media, easy handling, and operational simplicity at room temperature (Scheme 32) [60].





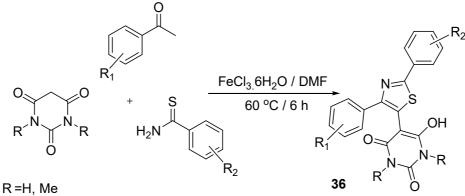
Kaldareh *et al.* developed a one-pot three-component synthesis of hydrazinyl-4-phenyl-1,3-thiazole derivatives **35** by reaction of various ketones or aldehydes, phenacyl chloride, and thiosemicarbazid in the presence of choline chloride/urea in 1:2 ratio as a deep eutectic solvent (DES) at 70 °C (Scheme 33). The products were formed in excellent yields over short reaction times under an environmentally friendly condition. Here, DES acts as a solvent as well as catalyst and afforded the desired products 35 in excellent yields (90–97%) [61].



 $\begin{array}{l} {\rm Ar}={\rm Ph},\, 4{\rm -CIC}_6{\rm H}_4,\, 2{\rm -CIC}_6{\rm H}_4,\, 2{\rm ,} 4{\rm -CI}_2{\rm C}_6{\rm H}_3,\, 4{\rm -NO}_2{\rm C}_6{\rm H}_4,\, 3{\rm -NO}_2{\rm C}_6{\rm H}_4 \\ {\rm 3-MeOC}_6{\rm H}_4,\, 4{\rm -MeOC}_6{\rm H}_4,\, 2{\rm -OHC}_6{\rm H}_4,\, 4{\rm -OHC}_6{\rm H}_4,\, 2{\rm ,} 4{\rm -(OH)}_2{\rm C}_6{\rm H}_3,\, 5{\rm -Br}{\rm -2{\rm -OHC}}_6{\rm H}_3,\, 1{\rm -naphthyl},\, 2{\rm -naphthyl};\, {\rm R}={\rm H},\, {\rm Me} \end{array}$ 

Scheme 33: Synthesis of hydrazinyl-4-phenyl-1,3-thiazole derivatives 35.

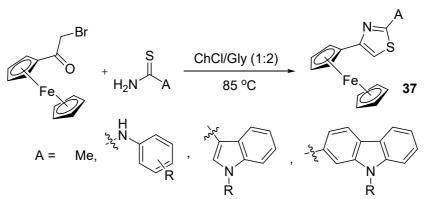
Singh *et al.* reported a clean and efficient, multi-component strategy for the synthesis of biologically important trisubstituted thiazole derivatives **36** through the reaction of readily available barbituric acid, acetophenone, and aryl thioamides in presence of FeCl<sub>3</sub>.6H<sub>2</sub>O / O<sub>2</sub> (Air) in DMF solvent (Scheme 34). The advantages of the present strategy include a multi-component one-pot reaction, environment-friendly approach, cost-effectiveness, broad substrate scope, operational simplicity, short reaction time, easy workup procedure and high yields [62].

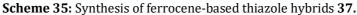


R<sub>1</sub>, R<sub>2</sub> = H, 4-CH<sub>3</sub>, 2-CH<sub>3</sub>, 4-OCH<sub>3</sub>, 2-OCH<sub>3</sub>, 4-Cl, 4-Br etc.

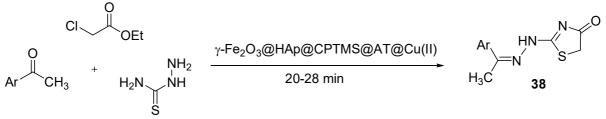
Scheme 34: Synthesis of trisubstituted thiazole derivatives 36.

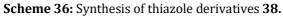
Zhao *et al.* accomplished a green Hantzsch synthesis of 4-ferrocenylthiazole derivatives **37** successfully by reacting bromoacetylferrocene with various aryl thioureas and 1-alkylindole-3- or 9-alkylcarbazole-3- carbothioamides efficiently in a deep eutectic solvent (DES) that is, choline chloride/glycerol (ChCl/Gly) (1:2 molar ratio) at 80 °C, avoiding the use of common volatile organic solvents (Scheme 35). This synthetic strategy has the attractive features such as mild and environmentally benign reaction conditions, experimental simplicity, easy work-up procedure and good yields [63].



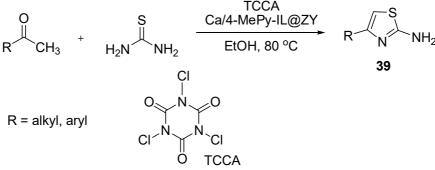


Ghorbani Dehshal *et al.* devised a highly efficient one-pot three-component protocol for the synthesis of novel derivatives of 2-(2-(phenylethlidene)hydrazinyl)thiazol-4(5*H*)one **38** by the reaction of acetophenone derivatives, ethyl chloroacetate and thiosemicarbazide, in ethanol at room temperature in the presence of copper supported hydroxyapatite-encapsulated- $\gamma$ -Fe<sub>2</sub>O<sub>3</sub> ( $\gamma$ -Fe<sub>2</sub>O<sub>3</sub>@HAp@CPTMS@AT@Cu(II)) as the new magnetically recyclable heterogeneous nanocatalyst. The novel protocol furnished the desired products in excellent yields (88–95%) and short reaction times of 20–28 min (Scheme 36) [64].





Kalhor *et al.* synthesize a novel, multifunctional ionic liquid nanocatalyst based on zeolite-Y with 4methylpyridinium chloride (4-MePy-Cl) and calcium ions (Ca/4-MePy-IL@ZY), then its catalytic activity in the one-pot synthesis of 2-aminothiazoles **39** using trichloroisocyanuric acid (TCCA) as a green supplier of halogen ions for intermediates was studied (Scheme 37). The use of non-toxic solvent and a cheap, safe, recyclable nano-catalyst, quick reaction times, high efficiency, and ease of nano-catalyst separation are additional benefits of this method [65].



Scheme 37: Synthesis of 2-aminothiazole derivatives 39.

### CONCLUSION

Heterocyclic compounds are continuously exploited for the development of libraries of biologically active compounds. Thiazole ring is one of the such frameworks possessing many biological activities, thus being explored by many researchers for the development of novel leads. Various conventional as well as green synthetic approaches have been reported for the synthesis of thiazole derivatives. However, the green synthetic approach involving use of environmentally benign chemicals, production of low waste, atom economy, excellent yields and short reaction time have overcome the problems generally associated with

the conventional methods of synthesis. In conclusion, we expect that the present review will assist many researchers toward the development of new thiazole derivatives employing greener approach.

# ABBREVIATIONS

DABCO: 1,4-diazabicyclo[2.2.2]octane; PEG: Polyethylene glycol; PTSA: *p*-toluenesulfonic acid; DCE: 1,2dichloroethane; NH<sub>4</sub>OAc: Ammonium acetate; NBS: *N*-bromosuccinimide; MWI: Microwave Irradiation; Fe(SD)<sub>3</sub>: Iron(III) dodecyl sulfate; EtOH: Ethanol; DMSO: Dimethyl sulfoxide; Et<sub>3</sub>N: Triethyl amine; THF: Tetrahydrofuran; MeCN: Methyl cyanide; TBHP: tert-Butyl hydroperoxide; SN<sub>Ar</sub>: Aromatic Nucleophilic substitution; GO: Graphene oxide; DES: Deep eutectic solvent; ChCl: Choline chloride; Gly: Glycerol.

#### ACKNOWLEDGEMENTS

M. M. Masood acknowledges the Department of Chemistry, Government Degree College for Women Baramulla, J&K India, for providing the logistical support throughout the review work.

# **CONFLICT OF INTEREST**

The authors declare no conflict of interest.

#### AUTHOR'S CONTRIBUTION

MMM is the main author and he has collected, analysed, conceived and designed the study and wrote the first draft. AI reviewed the draft and gave additional inputs to improve the scientific accuracy required and corrected the manuscript wherever required. Both authors read and approved the final draft of manuscript.

#### FUNDING

Not applicable

#### REFERENCES

- 1. Mishchenko, M.; Shtrygol, S.; Kaminskyy, D.; Lesyk, R. Thiazole-Bearing 4-Thiazolidinones as New Anticonvulsant Agents. *Sci Pharm*, **2020**, *88*.
- El-Naggar, A.M.; Zidan, A.; Elkaeed, E.B.; Taghour, M.S.; Badawi, W.A. Design, Synthesis and Docking Studies of New Hydrazinyl-Thiazole Derivatives as Anticancer and Antimicrobial Agents. *Journal of Saudi Chemical Society*, 2022, 26.
- 3. Shelke, S.H.; Mhaske, P.C.; Hande, P.; Bobade, V.D. Synthesis and Antimicrobial Activities of Novel Series of 1-((4-Methyl-2-Substituted Thiazol-5-Yl)Methyleneam INO)-2-Substituted Isothiourea Derivatives. http://dx.doi.org/10.1080/10426507.2012.745542, **2013**, 188, 1262–1270.
- 4. El-Husseiny, W.M. Synthesis and Biological Evaluation of New 3-Phenylthiazolidin-4-One and 3-Phenylthiazole Derivatives as Antimicrobial Agents. *https://doi.org/10.1080/10406638.2019.1708420*, **2020**, *41*, 1988–2002.
- 5. Dawood, K.M.; Eldebss, T.M.A.; El-Zahabi, H.S.A.; Yousef, M.H. Synthesis and Antiviral Activity of Some New Bis-1,3-Thiazole Derivatives. *Eur J Med Chem*, **2015**, *102*, 266–276.
- 6. Biernasiuk, A.; Berecka-Rycerz, A.; Gumieniczek, A.; Malm, M.; Łączkowski, K.Z.; Szymańska, J.; Malm, A. The Newly Synthesized Thiazole Derivatives as Potential Antifungal Compounds against Candida Albicans. *Appl Microbiol Biotechnol*, **2021**, *105*.
- 7. Siddiqui, R.; Akhter, S.; Saify, Z.S.; Haider, S.; Ali, M.; Mallick, T.Z. Synthesis, Characterization and Analgesic Studies of Novel Thiazole Derivatives of 4-Piperidone. *Pak J Pharm Sci*, **2019**, *32*.
- 8. Ahmed, A.; Molvi, K.I.; Patel, H.M.; Ullah, R.; Bari, A. Synthesis of Novel 2, 3, 5-Tri-Substituted Thiazoles with Anti-Inflammatory and Antibacterial Effect Causing Clinical Pathogens. *J Infect Public Health*, **2020**, *13*.
- 9. Naseem, S.; Shafiq, Z.; Taslimi, P.; Hussain, S.; Taskin-Tok, T.; Kisa, D.; Saeed, A.; Temirak, A.; Tahir, M.N.; Rauf, K.; El-Gokha, A. Synthesis and Evaluation of Novel Xanthene-Based Thiazoles as Potential Antidiabetic Agents. *Arch Pharm (Weinheim)*, **2023**, *356*.
- 10. Chowdhury, A.; Patel, S.; Sharma, A.; Das, A.; Meshram, P.; Shard, A. A Perspective on Environmentally Benign Protocols of Thiazole Synthesis. *Chem Heterocycl Compd (N Y)*, **2020**, *56*, 455–463.
- 11. Omar Mohamed, K.; Shahin, I.G.; Mohamed, K.O.; Taher, A.T.; Mayhoub, A.S.; Kassab, A.E. Recent Advances in The Synthesis of Thiazole Ring: Mini Review MINI-REVIEW ARTICLE Recent Advances in the Synthesis of Thiazole Ring: Mini Review. *Mini Rev Org Chem*, **2022**, *19*, 1–15.
- 12. T. Chhabria, M.; Patel, S.; Modi, P.; S. Brahmkshatriya, P. Thiazole: A Review on Chemistry, Synthesis and Therapeutic Importance of Its Derivatives. *Curr Top Med Chem*, **2016**, *16*.
- 13. Qureshi, A.; Pradhan, A. Short Review on Thiazole Derivative. *Journal of Drug Delivery and Therapeutics*, **2019**, 9.
- 14. Ripain, I.H.A.; Ngah, N. A Brief Review on the Thiazole Derivatives: Synthesis Methods and Biological Activities. *Malaysian Journal of Analytical Sciences*, **2021**, *25*.
- 15. Hantzsch, A.; Weber, J.H. Ueber Verbindungen Des Thiazols (Pyridins Der Thiophenreihe). *Berichte der deutschen chemischen Gesellschaft*, **1887**, *20*, 3118–3132.

- 16. Gabriel, S. (1910). Eine Synthese von Oxazolen Und Thiazolen. I. Berichte der deutschen chemischen Gesellschaft, , 43, 134–138.
- 17. Gabriel, S. (1910). Synthese von Oxazolen Und Thiazolen II. Berichte der deutschen chemischen Gesellschaft, 43, 1283–1287.
- 18. Cook, A.H.; Heilbron, I.; Macdonald, S.F.; Mahadevan, A.P. 226. (1949). Studies in the Azole Series. Part XII. Some Thiazolopyrimidines. *Journal of the Chemical Society (Resumed)*, 1064.
- 19. Sheldrake, P.W.; Matteucci, M.; McDonald, E. Facile Generation of a Library of 5-Aryl-2-Arylsulfonyl-1,3-Thiazoles. *Synlett*, **2006**, *2006*, *460–462*.
- 20. Ghodse, S.M.; Telvekar, V.N. Synthesis of 2-Aminothiazole Derivatives from Easily Available Thiourea and Alkyl/Aryl Ketones Using Aqueous NaICl2. *Tetrahedron Lett*, **2015**, *56*, 472–474.
- 21. Nagarajaiah, H.; Mishra, A.K.; Moorthy, J.N. Mechanochemical Solid-State Synthesis of 2-Aminothiazoles, Quinoxalines and Benzoylbenzofurans from Ketones by One-Pot Sequential Acid- and Base-Mediated Reactions. *Org Biomol Chem*, **2016**, *14*, 4129–4135.
- 22. Yadav, J.S.; Reddy, B.V.S.; Rao, Y.G.; Narsaiah, A. V. First Example of the Coupling of α-Diazoketones with Thiourea: A Novel Route for the Synthesis of 2-Aminothiazoles. *Tetrahedron Lett*, **2008**, *49*, 2381–2383.
- Zhu, Y.P.; Yuan, J.J.; Zhao, Q.; Lian, M.; Gao, Q.H.; Liu, M.C.; Yang, Y.; Wu, A.X. I2/CuO-Catalyzed Tandem Cyclization Strategy for One-Pot Synthesis of Substituted 2-Aminothiozole from Easily Available Aromatic Ketones/α,β-Unsaturated Ketones and Thiourea. *Tetrahedron*, **2012**, *68*, 173–178.
- 24. Castagnolo, D.; Pagano, M.; Bernardini, M.; Botta, M. Domino Alkylation-Cyclization Reaction of Propargyl Bromides with Thioureas/Thiopyrimidinones: A New Facile Synthesis of 2-Aminothiazoles and 5H-Thiazolo[3,2-α]Pyrimidin-5-Ones. *Synlett*, **2009**, 2093–2096.
- 25. Ma, C.; Miao, Y.; Zhao, M.; Wu, P.; Zhou, J.; Li, Z.; Xie, X.; Zhang, W. Synthesis of 2-Aminothiazoles from Styrene Derivatives Mediated by 1,3-Dibromo-5,5-Dimethylhydrantoin (DBH). *Tetrahedron*, **2018**, *74*, 3602–3607.
- 26. Meng, G.; Wang, M.; Zheng, A.; Dou, J.; Guo, Z. Efficient One-Pot Synthesis of Ethyl 2-Substitued-4-Methylthiazole-5-Carboxylates. *Green Chem Lett Rev*, **2014**, *7*, 46–49.
- 27. De Andrade, V.S.C.; De Mattos, M.C.S. One-Pot Telescoped Synthesis of Thiazole Derivatives from β-Keto Esters and Thioureas Promoted by Tribromoisocyanuric Acid. *Synthesis (Stuttg)*, **2018**, *50*, 4867–4874.
- 28. Zhao, D.; Guo, S.; Guo, X.; Zhang, G.; Yu, Y. Facile, Efficient Synthesis of Polysubstituted Thiazoles via α-Nitroepoxides and Thioureas. *Tetrahedron*, **2016**, *72*, 5285–5289.
- 29. Tang, X.; Zhu, Z.; Qi, C.; Wu, W.; Jiang, H. Copper-Catalyzed Coupling of Oxime Acetates with Isothiocyanates: A Strategy for 2-Aminothiazoles. *Org Lett*, **2016**, *18*, 180–183.
- Khodaei, M.M.; Alizadeh, A.; Kanjouri, T. An Efficient, One-Pot, Green Synthesis of Tetracyclic Imidazo[2,1b]Thiazoles via Electrochemically Induced Tandem Heteroannulation Reactions. *J Heterocycl Chem*, 2013, 50, 23– 28.
- 31. Konstantinova, L.S.; Lysov, K.A.; Souvorova, L.I.; Rakitin, O.A. Synthesis of 2,3-Dihydronaphtho[2,3-d][1,3]Thiazole-4,9-Diones and 2,3-Dihydroanthra[2,3-d][1,3]Thiazole-4,11-Diones and Novel Ring Contraction and Fusion Reaction of 3H-Spiro[1,3-Thiazole-2,1'-Cyclohexanes] into 2,3,4,5-Tetrahydro-1H-Carbazole-6,11-Diones. *Beilstein Journal of Organic Chemistry*, **2013**, *9*, 577–584.
- 32. Karamthulla, S.; Pal, S.; Khan, M.N.; Choudhury, L.H. "On-Water" Synthesis of Novel Trisubstituted 1,3-Thiazoles via Microwave-Assisted Catalyst-Free Domino Reactions. *RSC Adv*, **2014**, *4*, 37889–37899.
- 33. Chinnaraja, D.; Rajalakshmi, R. A Facile, Solvent and Catalyst Free, Microwave Assisted One Pot Synthesis of Hydrazinyl Thiazole Derivatives. *Journal of Saudi Chemical Society*, **2015**, *19*.
- 34. Babu, B.H.; Vijay, K.; Murali Krishna, K.B.; Sharmila, N.; Ramana, M.B. An Efficient PEG-400 Mediated Catalyst Free Green Synthesis of 2-Amino-Thiazoles from α-Diazoketones and Thiourea. *Journal of Chemical Sciences*, **2016**, *128*.
- 35. Ziyaei Halimehjani, A.; Hasani, L.; Ali Alaei, M.; Saidi, M.R. Dithiocarbamates as an Efficient Intermediate for the Synthesis of 2-(Alkylsulfanyl)Thiazoles in Water. *Tetrahedron Lett*, **2016**, *57*, 883–886.
- 36. Scalacci, N.; Pelloja, C.; Radi, M.; Castagnolo, D. Microwave-Assisted Domino Reactions of Propargylamines with Isothiocyanates: Selective Synthesis of 2-Aminothiazoles and 2-Amino-4-Methylenethiazolines. *Synlett*, **2016**, *27*, 1883–1887.
- 37. Zali-Boeini, H.; Mansouri, S.G. One-Step Three-Component and Solvent-Free Synthesis of Thiazoles from Tertiary Thioamides. *Journal of the Iranian Chemical Society*, **2016**, *13*.
- 38. Sobhi M. Gomha, M.G.B.W.A.A.A. Dabco-Catalyzed Green Synthesis Of Thiazole And 1,3-Thiazine Derivatives Linked To Benzofuran. *Heterocycles : an international journal for reviews and communications in heterocyclic chemistry*, **2016**, *92*, 1450–1461.
- 39. Bouherrou, H.; Saidoun, A.; Abderrahmani, A.; Abdellaziz, L.; Rachedi, Y.; Dumas, F.; Demenceau, A. Synthesis and Biological Evaluation of New Substituted Hantzsch Thiazole Derivatives from Environmentally Benign One-Pot Synthesis Using Silica Supported Tungstosilisic Acid as Reusable Catalyst. *Molecules*, **2017**, *22*.
- 40. Nikpassand, M.; Zare Fekri, L.; Sanagou, S. Green Synthesis of 2-Hydrazonyl-4-Phenylthiazoles Using KIT-6 Mesoporous Silica Coated Magnetite Nanoparticles. *Dyes and Pigments*, **2017**, *136*, 140–144.
- 41. Vekariya, R.H.; Patel, K.D.; Vekariya, M.K.; Prajapati, N.P.; Rajani, D.P.; Rajani, S.D.; Patel, H.D. Microwave-Assisted Green Synthesis of New Imidazo[2,1-b]Thiazole Derivatives and Their Antimicrobial, Antimalarial, and Antitubercular Activities. *Research on Chemical Intermediates*, **2017**, *43*, 6207–6231.

- 42. Sridevi, B.; Tangella, Y.; Babu, K.S.; Nanubolu, J.B.; Sunitha Rani, R.; Ganesh Kumar, C.; Meshram, H.M.; Kamal, A. Sulfamic Acid Catalyzed One-Pot, Three-Component Green Approach: Synthesis and Cytotoxic Evaluation of Pyrazolyl-Thiazole Congeners. *New Journal of Chemistry*, **2017**, *41*, 3745–3749.
- 43. Wagare, D.S.; Netankar, P.D.; Shaikh, M.; Farooqui, M.; Durrani, A. Highly Efficient Microwave-Assisted One-Pot Synthesis of 4-Aryl-2-Aminothiazoles in Aqueous Medium. *Environ Chem Lett*, **2017**, *15*, 475–479.
- 44. Parvizi, J.; Mahmoodi, N.O.; Ghanbari Pirbasti, F. Ultrasound and Water-Mediated Synthesis of Bis-Thiazoles Catalyzed by Fe(SD)3 as Lewis Acid-Surfactant-Combined Catalyst. *https://doi.org/10.1080/17415993.2017.1400033*, **2017**, *39*, 140–150.
- 45. Raut, D.G.; Bhosale, R.B. One-Pot PEG-Mediated Syntheses of 2-(2-Hydrazinyl) Thiazole Derivatives: Novel Route. https://doi.org/10.1080/17415993.2017.1371175, **2017**, 39, 1–7.
- 46. [46] Shaikh, S.K.J.; Kamble, R.R.; Somagond, S.M.; Kamble, A.A.; Kumbar, M.N. One-Pot Multicomponent Synthesis of Novel Thiazol-2-Imines via Microwave Irradiation and Their Antifungal Evaluation. *Synth Commun*, **2018**, *48*.
- 47. Safari, J.; Shokrani, Z.; Zarnegar, Z. Asparagine as a Green Organocatalyst for the Synthesis of 2-Aminothiazoles. *https://doi.org/10.1080/10406638.2018.1528287*, **2018**, *40*, 1105–1111.
- 48. Zhang, S.B.; Liu, X.; Gao, M.Y.; Dong, Z.B. One-Pot Synthesis of 2-Benzyl/2-Allyl-Substituted Thiobenzoazoles Using Transition-Metal-Free Conditions in Water. *Journal of Organic Chemistry*, **2018**, *83*, 14933–14941.
- 49. Tiwari, J.; Singh, S.; Tufail, F.; Jaiswal, D.; Singh, J.; Singh, J. Glycerol Micellar Catalysis: An Efficient Multicomponent-Tandem Green Synthetic Approach to Biologically Important 2, 4-Disubstituted Thiazole Derivatives. *ChemistrySelect*, **2018**, *3*, 11634–11642.
- 50. Riyadh, S.M.; Khalil, K.D.; Aljuhani, A. Chitosan-MgO Nanocomposite: One Pot Preparation and Its Utility as an Ecofriendly Biocatalyst in the Synthesis of Thiazoles and [1,3,4]Thiadiazoles. *Nanomaterials 2018, Vol. 8, Page 928,* **2018**, *8*, 928.
- 51. Shaterian, H.R.; Molaei, P. Fe304@vitamin B1 as a Sustainable Superparamagnetic Heterogeneous Nanocatalyst Promoting Green Synthesis of Trisubstituted 1,3-Thiazole Derivatives. *Appl Organomet Chem*, **2019**, *33*, e4964.
- 52. Xu, J.; Deng, R.; Chen, J.; Tang, X.; Zhao, J. DMSO/H2O2 Promoted Regioselective Synthesis of Benzoimidazo[2,1b]Thiazoles from 2-Mercaptobenzimidazoles and Ketones in Water. *Adv Synth Catal*, **2019**, *361*, 5144–5148.
- Kavitha, K.; Srikrishna, D.; Dubey, P.K.; Aparna, P. An Expedient One-Pot Tandem Method for the Synthesis of 3-(2-(Phenylamino)Thiazol-4-Yl)-2H-Chromen-2-Ones under Green Conditions. *Journal of the Iranian Chemical Society*, 2019, 16, 1913–1921.
- 54. Xu, Z.; Huang, H.; Chen, H.; Deng, G.J. Catalyst- and Additive-Free Annulation/Aromatization Leading to Benzothiazoles and Naphthothiazoles. *Organic Chemistry Frontiers*, **2019**, *6*, 3060–3064.
- 55. Zhang, J.; Zhao, X.; Liu, P.; Sun, P. TBHP/KI-Promoted Annulation of Anilines, Ethers, and Elemental Sulfur: Access to 2-Aryl-, 2-Heteroaryl-, or 2-Alkyl-Substituted Benzothiazoles. *Journal of Organic Chemistry*, **2019**, *84*, 12596–12605.
- 56. Saini, K.M.; Saunthwal, R.K.; Kumar, S.; Verma, A.K. On Water: Metal-Free Synthesis of Highly Functionalized Benzothiazolylidene from Ortho-Haloanilines. *Journal of Organic Chemistry*, **2019**, *84*, 2689–2698.
- 57. Jiang, J.; Huang, H.; Deng, G.J. Four-Component Thiazole Formation from Simple Chemicals under Metal-Free Conditions. *Green Chemistry*, **2019**, *21*, 986–990.
- 58. Zhang, J.; Li, P.; Zeng, H.; Huang, Y.; Hong, W. Highly Efficient and Green Synthesis of 2,4-Diphenyl Substituted Thiazoles. *Synth Commun*, **2020**, *50*.
- 59. Shabaan, S.N.; Baaiu, B.S.; Abdel-Aziem, A.; Abdel-Aziz, M.S. Ultrasound-Assisted Green Synthesis and Antimicrobial Assessment of 1,3-Thiazoles and 1,3,4-Thiadiazines. *http://mc.manuscriptcentral.com/tgcl*, **2021**, *14*, 689–698.
- 60. Das, A.; Dey, S.; Chakraborty, S.; Barman, A.; Naresh Yadav, R.; Gazi, R.; Jana, M.; Firoj Hossain, M. Metal-Free One-Pot Synthesis of 2-(2-Hydrazinyl) Thiazole Derivatives Using Graphene Oxide in a Green Solvent and Molecular Docking Studies. *ChemistrySelect*, **2021**, *6*.
- 61. Foroughi Kaldareh, M.; Mokhtary, M.; Nikpassand, M. Deep Eutectic Solvent Mediated One-Pot Synthesis of Hydrazinyl-4-Phenyl-1,3-Thiazoles. *Polycycl Aromat Compd*, **2021**, *41*, 1012–1019.
- 62. Singh, M.; Yadav, V.B.; Ansari, M.D.; Malviya, M.; Siddiqui, I.R. Efficient One-Pot Synthesis of Substituted Diphenyl 1, 3-Thiazole through Multicomponent Reaction by Using Green and Efficient Iron-Catalyst via Cross-Dehydrogenative Coupling(CDC). *Mol Divers*, **2022**, *26*.
- 63. Zhao, D.; Liu, Y.; Li, Y.; Chen, Y. A Green Synthesis and Antibacterial Activity of Ferrocene-Based Thiazole Derivatives in Choline Chloride/Glycerol Eutectic Solvent. *RSC Adv*, **2022**, *12*.
- 64. Ghorbani Dehshal, N.; Mamaghani, M.; Jahanshahi, P.; Rezaei, I. (2022). A Green Synthesis of Novel Derivatives of Thiazole-5-One Using Magnetic Supported Copper Nanocatalyst (γ-Fe2O3@HAp@CPTMS@AT@Cu(II)). *Polycycl Aromat Compd*.
- 65. Kalhor, M.; Vahedi, Z.; Gharoubi, H. (2023). Design of a New Method for One-Pot Synthesis of 2-Amino Thiazoles Using Trichloroisocyanuric Acid in the Presence of a Novel Multi-Functional and Magnetically Catalytic Nanosystem: Ca/4-MePy-IL@ZY-Fe 3 O 4. *RSC Adv*, *13*, 9208–9221.

### **CITATION OF THIS ARTICLE**

Mir Mohammad Masood and Arshid Iqbal. Environmentally Benign Synthetic Approaches for the Synthesis of Thiazole Derivatives: A Review.. Bull. Env. Pharmacol. Life Sci., Vol 13[2] January 2024: 69-84